# IMPACT OF INTERNATIONAL MIGRATION ON POPULATION STOCK IN THE STATE OF CHIAPAS DURING THE PERIOD 2000-2010

Dr. José Alfredo Jáuregui Díaz Dr. Ma. Avila Jesus Sanchez

Autonomous University of Nuevo León, Autonomous University of Aguascalientes



### DR. JOSÉ ALFREDO JÁUREGUI DÍAZ

Autonomous University of Nuevo León. Tel 8329 81 42 37 / Cel. 045 449 115 14 71 / Email: alfjadi@yahoo.com.mx alfjadi@gmail.com

### **DR. MA. AVILA JESUS SANCHEZ**

Autonomous University of Aguascalientes. Tel. 04499171522 Email: mjavila@correo.uaa.mx marycolef@yahoo.com



#### ABSTRAC

During the nineties of the last century and the first part of this century, the state of Chiapas became the national protagonist in migration to the United States, ranking in the top places and even displacing the volume of flows originating in the traditional migration region of Mexico. However, after a decade of immigration boom different questions arise: Was migration north consolidated? With what force does it continue? Has there been any effect on the size of the population? This investigation focuses its analysis in unraveling the last question for the decade between 2000-2010, using a demographic technique called the balancing equation. It is concluded that during the study period the northward migration by Chiapans resulted in an average annual loss of 30 thousand people in the state, however this volume failed to cause a population decrease although a deficit of some men is visible.

### Keywords: Chiapas - Immigration - United States



Chiapas did not notably participate in the migration north for most of the twentieth century. It is at the end of this century when they joined the migratory now consolidated and long traditional flow in some regions such as the West and the Bajio. The explanations are varied. Chiapans did not migrate abroad because they would not leave their places of origin, so they were satisfied with the temporary displacement within the state or to the Federal District and State of Mexico.

However, this situation abruptly changed during the nineties of the last century. The population from the native peoples of Chiapas began nurturing the flow of Mexican migrants who were heading north in search of the American dream. Several factors contributed to this, such as the armed movement in 1994, the farm crisis, natural disasters, forced displacement caused by infighting within indigenous communities, and the inertia of the Central American immigration, among others (Jáuregui and Avila, 2007). In reality the flowering of northward migration would not have been possible without the combination of all of these factors.

After the immigration boom of the nineties of the last century, it is necessary to pause and consider whether northward migration was able to consolidate during the first decade of this century, or if it was just an ephemeral process,-a fad or a residual phenomenon that at times the media and some scholars of the phenomenon came to speak of a diaspora of such that Chiapas was running out of a population of productive age.

For this reason, this research focuses on two aspects:

- 1. Estimate the effect on the size of the population that has participated in the northbound migration from Chiapas
- 2. Know the consequences of the migration process north on the structure of the population



The investigation is divided schematically into four sections. The first is where the history of migration to the United States from Chiapas is described. The second is about , methodology, and the third are the reported results, and the fourth are final thoughts.

## I. BACKGROUND: THE MIGRATION OF CHIAPANS TO THE UNITED STATES

Migration between Mexico and the United States has a long tradition. We know it dates back to the late nineteenth century with the construction of the railroad when hundreds of migrants left their places of origin from the location known as the traditional region of migration (Durand and Massey, 2003). However Chiapans were not participants in this process, nor as those as important as those developed in the twentieth century such as the Bracero Program that was in effect from 1942 to 1964 (Jáuregui and Avila, 2007).

It is in the mid-nineties of the last century when an increase in Chiapans began migrating to the United States began to be recorded for a sustained period (Table 1), which several authors have referred to as explosive and unprecedented (Villafuerte and Garcia, 2006, Jáuregui and Avila, 2007; Viqueira, 2008; Anguiano, 2008 and Soria, 2009). From the 5,857 Chiapans that went to work or study (live) in the United States between November 1990 and 1995 to 2009 National Survey of Demographic Dynamics (ENADID) recorded a total of 69,540 international migrants.

**Table 1.** Number of Chiapans who have gone to work or studyin the United States, 1995, 1997, 2000, 2002, 2005 and 2010



Sources of information	I Population and housing cen- sus(1995)	National Survey of Demo- graphic Dynamics (1997)	XII General Census of Population and Hou- sing (2000)	Module of Internatio- nal Migra- tion of the National Survey of Emplo- yment (2002)	II Popu- lation and housing cen- sus(2005)	ENADID (2009)	XIII Gene- ral Census of Popu- lation and Housing (2010)
Period	From November 1990 to November 1995	From January 1992 to January 1997	From January 1995 to February 2000	From November 1997 to November 2002	October 17th, 2005	2009	June 12, 2005
Have gone to work or searched for work in the U.S.A.		9,077					
Have gone to work or study (live) in the U.S.A.	5,857	7,858	8,870	41,945			
Of those that went to live in the U.S.A., how many reside there?	5,488	3,346	7,468	33,759			
Migration to the U.S.A. of some family member						56, 224	
Total num- ber of in- ternational migrants						69,540	
Residing for 5 years in the U. S. A. (2000)					1,686		10,771
Homes that register some family member that went to live or lives outside of Mexico in the last 5 years							19,422



Total number of households that register some mem- ber of the family that went to live or currently live outside of Mexico in the last 5 years							22,786
--	--	--	--	--	--	--	--------

**Source:** Prepared by processing the database of the survey involved. (---) No Data.

The survey on Migration in the Northern Border of Mexico (EMIF) is another useful source of information for determining the dimension of the immigration process to the United States, but unlike census surveys or household surveys, it measures migration flows based on a methodological construct used to measure mobile populations in biology and fish migrations.<sup>1</sup>

The analysis of the 17 stages of the EMIF, between 1993 and 2012, accurately portrays the development of the migration process to the United States by Chiapans and their rapid incorporation (Table 3). It is also possible to identify three main stages: the first begins between the years 1993-2005 and is characterized by the rapid growth of emigration from Chiapas to the United States, a flow of 5,417 people in 1993 to 99.227 in the year 2005 -2006. In the second phase Chiapan migrants reach their peak between 2006 and 2007 recording 106.458 moving north. In the third stage, there is a sudden drop of migrants in 2008, and it was during 2009-2010 where an abrupt decrease of flow is recorded in with a count of 16,503. A slight but growing



<sup>1</sup> Migration flows are defined as movements that unite two or more regions (STyPS, CONAPO, INM and COLEF (2006).

surge of migrants in 2012 reached a total of 34,559, which augurs new growth of migratory flows from Chiapas in the coming years.

# **Table 3.** Migrants from Chiapas in the flow of migrants fromthe South, that target the United States.

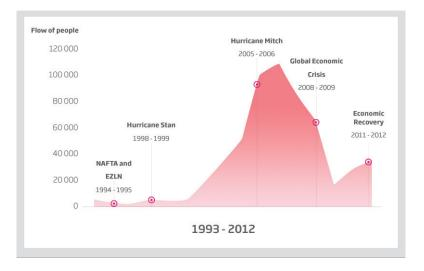
Phases		Flow	Phases		Flow	Phases		Flow
Ι	1993-1994	5,417	VII	2001-2002	16,795	XIII	2007-2008	84,106
II	1994-1995	2,633	VIII	2002-2003	62,061	XIV	2008-2009	65,065
III	1996-1997	1,903	IX	2003-2004	33,016	XV	2009-2010	16,503
IV	1998-1999	4,700	Х	2004-2005	51,590	XVI	2010-2011	28442
V	1999-2000	3,848	XI	2005-2006	99,277	XVII	2011-2012	34559
VI	2000-2001	5,494	XII	2006-2007	106,948			

Source: Authors' calculations based on the North EMIF from the analysis of 17 stages conducted between 1993 and 2012

One would have to carefully analyze the figures to elucidate what happened in the northern migration process as factors have changed their behavior (Figure 1). The global economic crisis was perhaps the major factor in slowing migration to the United States, but we would have to investigate other associated variables, for example in the flow of migrants from Central America, as well as answer some questions: Is there an overestimation of the Chiapas northward migration process ? Is there an overlapped and/or confusion over the migratory flows of Chiapans with the flows from Central America?



# **Figure 1.** Chiapans in the flow of migrants from the south that target the U.S. 1994-2012.



**Source:** Authors' calculations based on the North EMIF from the analysis of 17 stages conducted between 1993 and 2012 *Note: Phase VIII was omitted from EMIF to present an anomalous behavior.* 

### II. METHODOLOGY

**1 Sources of information.** The data presented in this study were drawn from:

- Census population counts and household surveys conducted between 1995 and 2010
- Survey on Migration in the Northern Border of Mexico (EMIF North) and its 17 phases conducted between 1993 and 2012
- Administrative records of births and deaths for the period 1990- 2000
- Other sources of demographic information

**2** The balancing equation, a tool to know the social and natural growth of the population. One of the demographic tools to calculate changes in the volume and rate of growth or



decline of a population is the balancing equation, because it measures the effect of the three variables that affect population dynamics, birth, death and migration (Valdés , 2000).

Its formula is:

$$Pf = Pi + CN + CS$$

Where: Pf = Final population Pi = Population begins CN = Natural Growth CS = Social Growth

$$CN = N - M CS = I - E$$

Where: N = Births M = Deaths I = Immigrants E = Migrants

### III. RESULTS

To apply the balancing equation and determine the effect of international migration on the size of the population of Chiapas, it is necessary to start with the collection of data for the period between 2000 to 2010. The results show that during the first decade of this century there was registered in Chiapas a natural growth of 1,119,620 people (Table 4).



	Initial population		Natural growth					
Year	Pi2000	Year	Births Deaths		Total (CN)			
2000	4,118,975	2000	129,867	15,282	114,585			
		2001	125,111	15,804	109,307			
		2002	125,203	16,447	108,756			
		2003	122,130 16,904 10		105,226			
		2004	122,945 16,658 106,		106,287			
		2005	120,958 17,427 10		103,531			
		2006	119,152 18,285		100,867			
		2007	118,923 18,775 100		100,148			
		2008	115,619 19,551 96,068		96,068			
		2009	114,315	20,356	93,959			
		2010	102,546 21,660 80,886		80,886			
		Total	1,316,769 197,149 1,119,620					

## **Table 4.** Natural and social growth registered in the state ofChiapas during the period between 2000-2010.

		Social	Growth	Total net		Final	
	(Witho	ut interna	tional emi	grants)	migra- tion	wth ) (CT)	population
Año	Immigrants	Total	Emmigrants	Total	Total (CS)	Total grov 2000 -2010	Pf2010



2000	122,451		336,140				
2001							
2002							
2003							
2004					95	1,185,415	5,172,800
2005		17,984		83,779	-65,795	85,	25.2
2006					9	1,18	5,1,
2007							
2008							
2009							
2010	140,435		419,919				

*Source.* Authors' calculations based on the XII and XIII General Census of Population and Housing; Vital statistics, births and deaths from 2000-2010.

Social growth or the total net immigration counting only internal movement was -65.795 people, that is to say that more people left the state of Chiapas than those who arrived during the period between 2000-2010. The overall balance of natural growth versus social growth shows a positive total for the state with 1,185,415 people.

According to this, in 2010 there would be a total of 5,172,800 inhabitants residing in the state, equivalent to the sum of the resident population in the year 2000 plus the total growth over the decade of 2000-2010. However, according to the results of the XIII General population Census in 2010, there were a total of 4,868,748 people living in the state. So there is a shortage or deficit of population in the state which amounts to 304.052 people corresponding to definitive international migration, likely to the United States, giving an average of 30,405 immigrants per year.

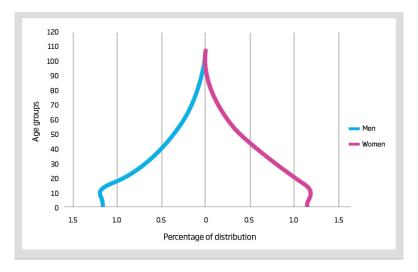
This data shows that international migration is not having a negative effect on the stock of the total population, as this continues to grow in a positive way because the number of births is high and compensates for the loss of population due



to mortality and emigration. Although it is probable that some negative effects within the age groups can be observed where some population deficit may be palpable.

In Figure 2 the age and sex structure of the population in Chiapas is represented. It is initially misleading, because it does not show any negative effect on different age groups. Tt appears that there is a balance between men and women which could indicate that there are an equal number of men and women migrating.

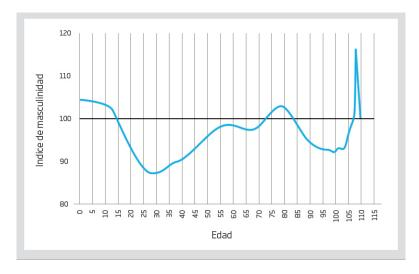




Source. Authors' calculations based on the XIII General Census of Population and Housing.

One might wonder if the trend mentioned in the previous paragraph is real or not. In order to elucidate the above question, Figure 3 was developed where a male gender index is depicted. The indicator shows a clear imbalance in the proportion of men compared to women of productive age between 15 and 65, which reaches the largest deficit between the 25 and 30 years of age cohort where a lower ratio was observed at 90 men for every 100 women.





### Chart 3. Gender ratio of residents in Chiapas, 2010

The male gender ratio of the population living in Chiapas in 2010 lets us visualize the effects that international migration is generating, with the most important undoubtedly being a deficit of men. The consequences of the lack of men in the future will be very important in the labor and marriage markets in the state, which will have to adapt to the new demographic reality of the entity.

### IV. CONCLUSIONS

The migration of Chiapans to the north of the country increased during the nineties of the last century, however, the global economic crisis has not allowed it to consolidate. More should be studied in detail about this process in order to determine its dimension in reality. It is likely that the phenomenon has been dimensioned as an effect of the inertia of Central American migration transiting the entity.



Source. Authors' calculations based on the XIII General Census of Population and Housing.

The process of migration to the United States begins to have some effects on the age structure of the population. The most important is the lack of men in relation to women which can be seen in the productive age, particularly between 25 and 30 years of age.

It is necessary therefore to analyze in depth the development of migration to the United States from Chiapas in order to have a better understanding of the effects this will have on the demographic situation of the entity.



### REFERENCES

- Anguiano, María Eugenia (2008). "Chiapas: Territorio de Inmigración, emigración y tránsito migratorio". Papeles de Población. Número 56, Abril-Junio. Universidad Autónoma del Estado de México. Toluca, México. pp. 215-232.
- **Durand, Jorge y Douglas S. Massey** (2003). Clandestinos Migración México-Estados Unidos en los albores del siglo XXI. Colección América Latina y el Nuevo Orden Mundial. Miguel Ángel Porrua, UAZ. México.
- Jáuregui, J.A., y M.J. Ávila (2007). "Estados Unidos, lugar de destino para los migrantes chiapanecos". Revista Migraciones Internacionales. Vol. 4, Número. 1, Enero–Junio, Tijuana, pp. 5–38.
- Soria, Judith (2009). "Tres escenarios de la migración hacia Estados Unidos: El occidente, el centro y el sur de México". En López, et al., Globalización, Migración y Económica Chiapaneca. Universidad Autónoma de Chiapas.
- **STyPS, CONAPO, INM y COLEF** (2006). Encuesta sobre Migración en la Frontera Norte de México, 2003-2004. El Colegio de la Frontera Norte. AC. México.
- **Valdés, Luz María** (2000). Población reto del tercer milenio. Miguel Ángel Porrúa y UNAM, México.
- Villafuerte Solís, Daniel y María del Carmen García Aguilar (2006). "Crisis rural y migraciones en Chiapas", Revista Migración y Desarrollo, Número 1, México.
- Viqueira Albán, Juan Pedro (2008). "Cuando no florecen las ciudades. La urbanización tardía e insuficiente de Chiapas".
  En Rodríguez Kuri, Ariel y Carlos Lira, Ciudades mexicanas del siglo XX. Siete estudios históricos. El Colegio de México, UAMAzcapotzalco, México.



81